GOVERNORS LAND & TITLE

Client Transfer Instructions

Learn More

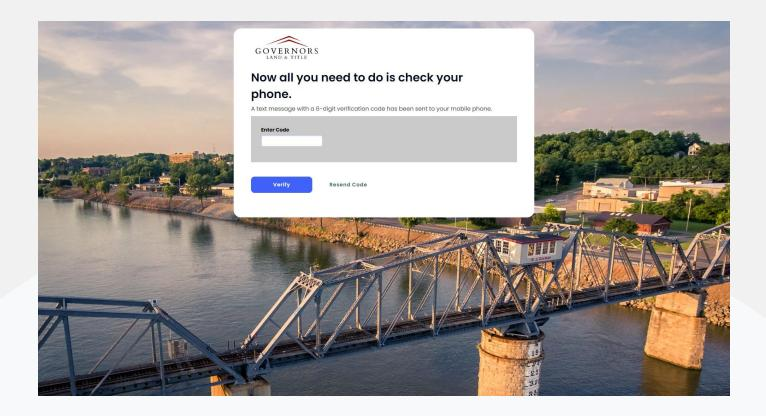


GOVERNORS	0	Lo	gin
Welcom	e to Gover Title Pay		ind &
PERSONAL INFO	RMATION		
First Name			
Middle Name			
Last Name			
and the second se	tch your driver's li nent-issued ID.	cense or	
CONTACT INFO	RMATION		
	vill send a security ile phone for acco		
			_
Standard may app	d text messaging bly.	and provide	r rates
Terms of Servic	reate Account, you e ¹²⁴ and Privacy Pe Terms of Service ¹²	olicy ¹² as we	ell as our
	Create Accor	int	


Start by going to <u>govstitle.paymints.io</u>. Create an Account by inputting your first and last name and your mobile phone number. We will send you an authentication code via text.

GOVERNORS Login Welcome to Governors Land & Title Pay PERSONAL INFORMATION **First Name** Middle Name Last Name ▲ Must match your driver's license or government-issued ID. CONTACT INFORMATION Mobile Phone We will send a security code to your mobile phone for account verification. Standard text messaging and provider rates may apply. □ By clicking Create Account, you agree to paymints.lo Terms of Service ⁽²⁾ and Privacy Policy ⁽²⁾ as well as our partner Dwolla's Terms of Service ⁽²⁾ and Privacy Policy.⁽²⁾ Create Account Already registered? Click to log in

Enter the authentication code you should have received via text message.



Please input your personal information for bank compliance.





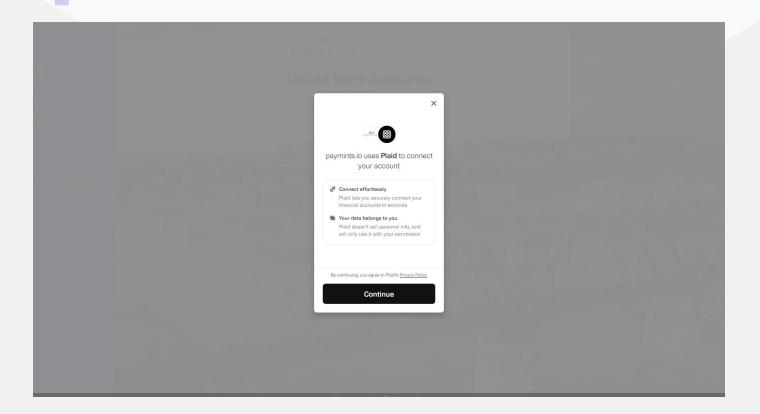
Your account has been verified, Lucas.

Now we need to verify your social security number and date of birth, and then we'll be ready to connect to your bank.

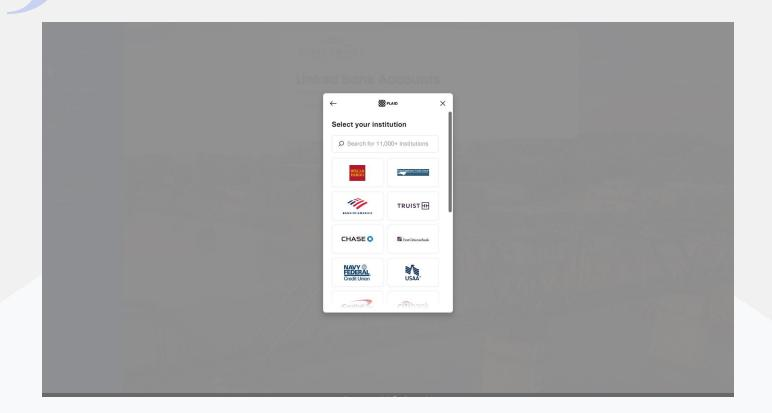
Social Security Number	0	
Date of Birth		
mm/dd/yyyy		
1111/00/9999		
mail Address		
Email Address		
Address Associated with Bank Accou	nt	
Address 1		
Address 2		
City		



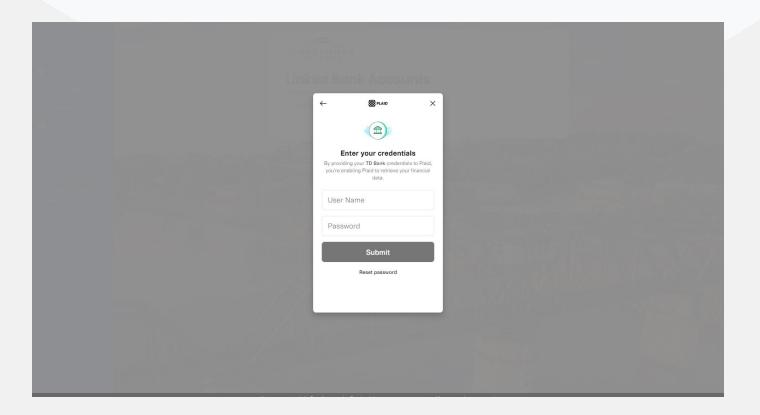
Next you will see the Plaid screen. Plaid is the most secure way to connect your bank account electronically. We do not share or store any banking credentials. Please click continue.



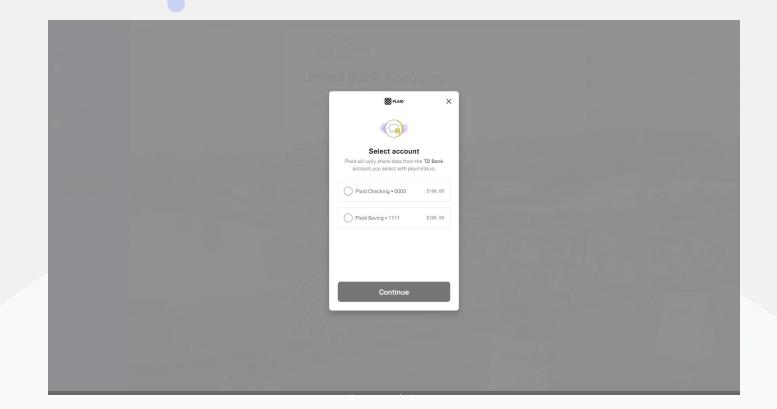
Plaid allows us to connect to over 16,000 financial institutions. What you will first see are the most banks used on our platform. If you do not see your bank click in the search bar and type in the name of your bank. Select your financial institution.



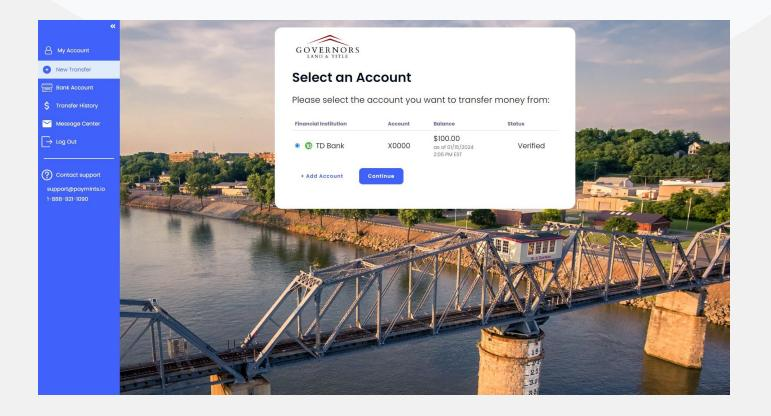
After you have selected your financial institution, log in to your bank using your online banking credentials. This will allow you to view all of your accounts which are eligible to make a transfer on our platform.



Please select the account that you would like to use to make the transfer.



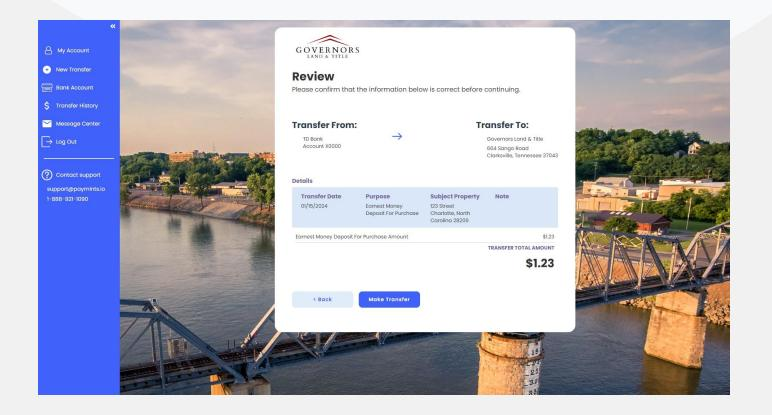
Once your account has been selected please click "Continue".



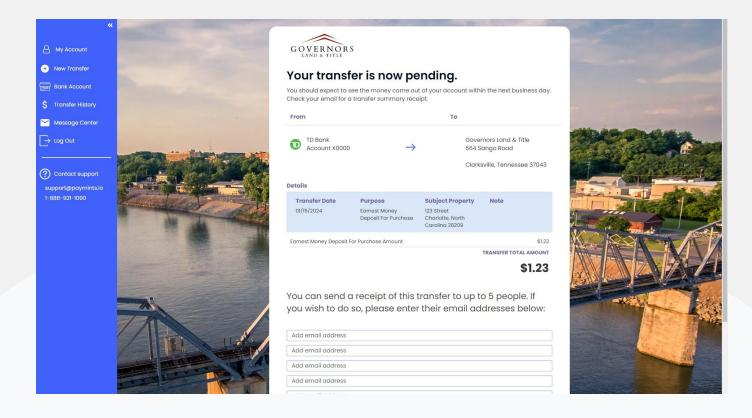
Please fill out the transfer details page. If you would like to add any notes about your transfer you can add that in the optional notes section.

GOVERNORS New Transfer **Transfer Details** Bank Account What kind of transfer would you like to make? \$ Transfer History PURPOSE 🔛 Message Center Select a Purpose Earnest Money Deposit for Purchase (?) Contact support PROPERTY ADDRESS AND ADDITIONAL NOTES 1-888-921-1090 Property Address Related To The Transfer Address 1 Address 2 City State Zip code Notes (Optional) AMOUNT

Review your transfer details and if all of the information is correct please click "Make Transfer".



Once you have clicked "Make Transfer" both you and Governors Land & Title will receive email notifications that the transfer has been initiated. You will also receive an email notification when the transfer arrives in Governors Land & Title's account. You can also add additional email recipients if you would like to send the transfer details to anyone else involved in the closing.



Contact Us

If you experience any issues, please contact support@paymints.io

Enjoyed your transfer experience? Please let us know & tell a friend!

